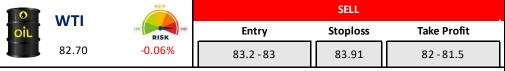
## **PMEX UPDATE**

**GOLD** 

1,972.85





The scrip is trading above its 200DMA. The RSI resides at 67.

6	BRENT	MIRIO	SELL					
OiL	DKENI	RISK	Entry	Stoploss	Take Profit			
	86.19	-0.06%	86.65 - 86.5	87.36	85.61 - 85			
The scrip is trading above its 200DMA. The RSI resides at 66.								

SELL

Entry Stoploss Take Profit

-0.16% 1980 - 1975 1,988.2 1967 - 1960

The scrip is trading above its 50DMA. The RSI resides at 50.

1	GAS	013//0	BUY					
	GAS	RISK	Entry	Stoploss	Take Profit			
	2.59	0.47%	2.58 - 2.59	2.54	2.62 - 2.63			

The scrip's 50DMA support resides at 2.54. while RSI stands at 51.

DREDIT	PLATINU	INA	SELL			
PLATINUM	PLATING	RISK	Entry	Stoploss	Take Profit	
692000 69243	931.3	0.40%	941.38 - 934.68	947.99	927.03 - 920	

The scrip is trading below its 50DMA. The RSI resides at 41.

	SILVER	013000	SELL				
Les Fine	SILVER	RISK	Entry	Stoploss	Take Profit		
SILVER 1 OURCE	23.58	-0.58%	23.75 - 23.65	23.96	23.4 - 23.28		

The scrip's 50MA support resides at 23.845. while RSI stands at 43.

COPPER	MERICA	SELL				
COPPER	RISK	Entry	Stoploss	Take Profit		
3.84	-0.37%	3.88 - 3.87	3.91	3.82 - 3.8		

Copper Futures crossed its 200DMA. The RSI stands at 50.

	COTTON	953(10)	BUY					
(%)	COTTON	RISK	Entry	Stoploss	Take Profit			
\$	84.95	0.82%	85 - 85.2	84.64	86 - 86.5			

The scrip has 50DMA support at 82.97. The RSI stands at 55.

D(	ow 🦲	SELL				
	RISK	Entry	Stoploss	Take Profit		
35	,230 0.22%	35400 - 35350	35,545	35100 - 35000		

The scrip has 50DMA support at 34267. RSI stands at 54.

Entry Stoploss Take Profit 4,513 0.33% 4535 - 4530 4,557 4485 - 4470	S&P 500		SELL					
4,513 0.33% 4535 - 4530 4,557 4485 - 4470	3&F 30		Entry	Stoploss	Take Profit			
	4,513	0.33%	4535 - 4530	4,557	4485 - 4470			

The index has 50 DMA support at 4406. RSI stands near 48.

<sup>\*</sup> The risk meter is the graphical representation of the probability of the success of the trading signal.

### PMEX UPDATE





4000	USD-JPY	THE REAL PROPERTY.	BUY					
	ו אנ-ענט	RISK	Entry	Stoploss	Take Profit			
	142.13	0.27%	141.1 - 141.2	140.63	142 - 143			

The scrip is trading above its 50DMA. RSI stands near 54.

	BUY			
EUR-USD Entry	Stoploss Take Profit			
1.0992 - <mark>0.16%</mark> 1.096 - 1.0	1.0931 1.104 - 1.105			



The scrip has 50DMA resistence at 1.2742. RSI stands at 44.

## **Major Headlines**

Oil steadies near 4-mth high after supply cuts, inflation cues Dow futures lift slightly, focus on earnings and inflation data awaited

The scrip has 50DMA support at 1.0940. RSI stands at 47.

Oil prices traded sideways on Monday, sticking to their highest levels in nearly four months after major producers Saudi Arabia and Russia extended recent supply cuts, with focus now turning to key inflation readings this week. Crude markets logged a sixth straight week of gains after the Saudi and Russian cuts last week, buoyed by hopes that see more...

Gold prices edge higher, copper flat ahead of inflation cues

Gold prices rose slightly on Monday, recovering slightly after steep losses in the past week, while copper prices moved little before a slew of key U.S. and Chinese economic readings in the coming days. Rising U.S. Treasury yields, driven by concerns over higher interest rates and a U.S. ratings downgrade see more...

U.S. stock futures were trading higher during Sunday's evening negative territory as slowing macroeconomic data soured risk data due later in the week. By 7:25pm ET (11:25pm GMT) Dow Nasdaq 100 Futures lifted 0.3%., see more...

USD/JPY traces mildly bid yields near 142.00, ignores hawkish GBP/USD trades with a mild negative bias, below mid-1.2700 BoJ concerns ahead of US CPI

Summary of Opinions see more...

EUR/USD remains on the defensive below 1.1000, seems vulnerable amid modest USD strength

deals, after major benchmark averages finished the week in The EUR/USD pair meets with some supply on the first day of a new week and retreats further from a four-day peak, around sentiment ahead of further corporate earnings results and CPI the 1.1040 area touched in reaction to the rather unimpressive headline US NFP print on Friday. Spot prices slip back below Jones Futures were up 0.1%, S&P 500 Futures gained 0.2% and the 1.1000 psychological mark during the Asian session and for now, seem to have stalled a two-day-old recovery from see more...

amid reviving USD demand

USD/JPY renews its intraday high near 142.00 as it tracks the The GBP/USD pair extends Friday's late pullback from the recovery in the US Treasury bond yields during early Monday. 1.2800 neighborhood and edges lower during the Asian In doing so, the Yen pair ignores hawkish signals flashed by the session on Monday, though lacks follow-through selling. Spot prices currently trade around the 1.2735 region see more...

<sup>\*</sup> The risk meter is the graphical representation of the probability of the success of the trading signal.

# **ECONOMIC CALENDAR**

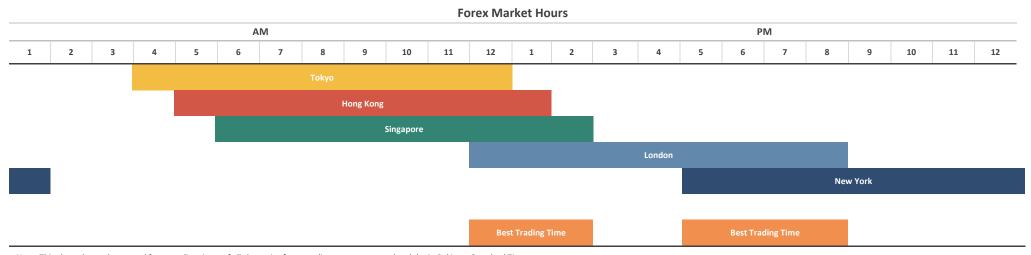


Event	Dates	Time	Currency	Importance	Actual	Forecast	Previous
EIA Short-Term Energy Outlook	08-Aug-23	9:00 PM	USD	High Volatility			_
Crude Oil Inventories	09-Aug-23	7:30 PM	USD	High Volatility		-4.635M	-17.049M
Core CPI (MoM) (Jul)	10-Aug-23	5:30 PM	USD	High Volatility		0.20%	0.20%
CPI (MoM) (Jul)	10-Aug-23	5:30 PM	USD	High Volatility		0.20%	0.20%
CPI (YoY) (Jul)	10-Aug-23	5:30 PM	USD	High Volatility		3.30%	3.00%
Initial Jobless Claims	10-Aug-23	5:30 PM	USD	High Volatility		230K	227K
GDP (MoM) (Jun)	11-Aug-23	11:00 AM	GBP	High Volatility		0.20%	-0.10%
GDP (QoQ) (Q2)	11-Aug-23	11:00 AM	GBP	High Volatility		0.00%	0.10%
GDP (YoY) (Q2)	11-Aug-23	11:00 AM	GBP	High Volatility		0.20%	0.20%
PPI (MoM) (Jul)	11-Aug-23	5:30 PM	USD	High Volatility		0.20%	0.10%

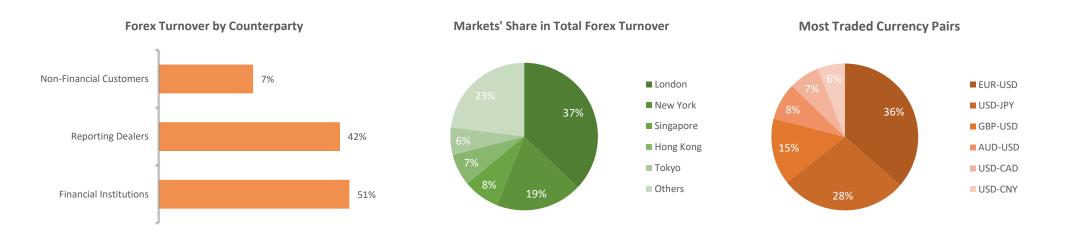
Source: Investing.com

## **FOREX MARKETS' STATISTICS**





Note: This chart shows the normal forex trading times of all the major forex trading centers across the globe in Pakistan Standard Time.



Sources: ACPL Research, Forexmarkethours, Dailyfx, Ig

## **DISCLAIMER**

This report has been prepared by Abbasi and Company (Private) Limited and is provided for information purposes only. Abbasi and Company (Private) Limited (ACPL) is engaged in brokerage business of commodities futures in Pakistan and to provide the trading/execution facility on Pakistan Mercantile Exchange (PMEX). There is risk of loss in trading in derivatives (futures). The author, directors and other employees of Abbasi and Company (Private) Limited and its affiliates cannot be held responsible for any loss in trading. Futures; futures on margin carries a high level of risk and may not be suitable for all investors. The high degree of leverage can work against the investor/ traders. Before deciding to invest in Commodity derivatives, you should carefully consider your investment objectives, level of experience, and risk appetite. The possibility exists that you could sustain a loss of some or all of your initial investment and therefore you should not invest money that you cannot afford to lose. You should be aware of all the risks associated with futures trading in commodities and other financial products. We take no responsibility for any loss made in investment on any instruments through us. In any event Abbasi and Company (Private) Limited, its affiliates, agents will not be liable to anyone for any decision made or action taken for investment/ trading. Abbasi and Company (Private) Limited, its affiliates, directors and employees cannot be held responsible for any loss in trading due to any problem in connectivity; failure of system; technical problem in the software or any other reason whatever. All the reports/ recommendations/ trading calls/ opinions are advisory in nature and contains the opinions of the author, which are not to be construed as investment advices. The author, directors and other employees of Abbasi and Company (Private) Limited and its affiliates cannot be held responsible for the accuracy of the information presented herein or for the results of the positions taken based on the opinions expressed in the reports/ views from Abbasi and Company (Private) Limited. All the views/ recommendations/ trading calls and opinions are based on the information, which are believed to be accurate and no assurance can be given for the accuracy of these information.

Derivatives trading involve substantial risk. The valuation of the underlying may fluctuate, and as a result, clients may lose their entire original investment. In no event should the content of this research report be construed as an express or an implied promise, guarantee or implication by, or from, Abbasi and Company (Private) Limited that you will profit or that losses can, or will be, limited in any manner whatsoever. Past results are no indication of future performance. The information provided in this report is intended solely for informative purposes and is obtained from sources believed to be reliable. Information is in no way guaranteed. No guaranteed of any kind is implied or possible where projections of future conditions are attempted. Investments in securities market are subject to market risks, read all the related documents carefully before investing.

All rights reserved by Abbasi and Company (Private) Limited. This report or any portion hereof may not be reproduced, distributed, or published by any person for any purpose whatsoever. Nor can it be sent to a third party without prior consent of Abbasi and Company (Private) Limited. Action could be taken for unauthorized reproduction, distribution, or publication.

The research analyst, primarily involved in the preparation of this report, certifies that (1) the views expressed in this report accurately reflect his/her personal views about the subject commodity/index /currency pair and (2) no part of his/her compensation was, is or will be directly or indirectly related to the specific recommendations or views expressed in this report.

#### DISCLOSURE

Following exchange rates are used to convert investment and profit values:

- USD/PKR: 287.5
- JPY/PKR: 2.03

To arrive at our Target Price, Abbasi & Company (Private) Limited uses following methods:

- Technical Analysis
- Fundamental Analysis

Furthermore, profit and returns are inclusive of all expenses including PMEX Fee, ACPL Fee & Sales Tax

#### RESEARCH DISSEMINATION POLICY

Abbasi & Company (Private) Limited endeavors to make all reasonable efforts to disseminate research to all eligible clients in a timely manner through either physical or electronic distribution such as email, fax mail etc. Nevertheless, all clients may not receive the material at the same time.

#### PREPARED BY

Muhammad Umair Phone: (+92) 42 38302028

Email: umairjaved@abbasiandcompany.com

#### RESEARCH DEPARTMENT

6 - Shadman, Lahore Phone: (+92) 42 38302028; Ext: 116, 117 Email: research@abbasiandcompany.com web: www.abbasiandcompany.com

#### **HEAD OFFICE**

6 - Shadman, Lahore Phone: (+92) 42 38302028 Email: support@abbasiandcompany.com web: www.abbasiandcompany.com